Product data sheet **Characteristics**

ABL8REM24050

regulated SMPS - 1 or 2-phase - 100..240 V AC - 24 V - 5 A



. .

Main		
Commercial Status	Commercialised	
Range of product	Phaseo	
Product or component type	Power supply	
Power supply type	Regulated switch mode	
Input voltage	110220 V DC 100240 V AC single phase, terminal(s): N-L1 100240 V AC phase to phase, terminal(s): L1-L2	
Output voltage	24 V DC	
Rated power in W	120 W	
Input protection type	Integrated fuse (not interchangeable)	
Power supply output current	5 A	
Output protection type	Against undervoltage, protection technology: tripping if U < 0.8 x Un Against short-circuits, protection technology: auto- matic reset Against overvoltage, protection technology: tripping	
	if U > 1.5 x Un Against overload, protection technology: 1.1 x In	

Complementary

100250 V 85264 V	
4763 Hz	
<= 30 A	
0.65	
> 85 %	
100120 % adjustable	
21.2 W	
1.9 A at 100 V 1.2 A at 240 V	
+/- 3 %	
>= 10 ms at 240 V >= 10 ms at 100 V	
Screw type terminals for output ground connection, connection capacity: 2 x 0.142 x 2.5 mm ² AWG gauge2614 Screw type terminals for output connection, connection capacity: 4 x 0.144 x 2.5 mm ² AWG gauge2614 Screw type terminals for input ground connection, connection capacity: 1 x 0.141 x 2.5 mm ² AWG gauge2614 Screw type terminals for input connection, connection capacity: 2 x 0.142 x 2.5 mm ² AWG gauge2614	
CE	
35 x 15 mm symmetrical DIN rail 35 x 7.5 mm symmetrical DIN rail 75 x 7.5 mm symmetrical DIN rail	
Vertical	
Parallel Series	



Name of test	Surge conforming to EN/IEC 61000-4-5	
	Rapid transient conforming to IEC 61000-4-4	
	Radiated electromagnetic field conforming to EN/IEC 61000-4-3	
	Primary outage conforming to IEC 61000-4-11	
	Induced electromagnetic field conforming to EN/IEC 61000-4-6	
	Emission conforming to EN 50081-1	
	Electrostatic discharges conforming to EN/IEC 61000-4-2	
	Conducted/Radiated emissions conforming to EN 55022 Class B	
	Conducted/Radiated emissions conforming to EN 55011	
Status LED	1 LED orange for input voltage	
	1 LED green for output voltage	
Depth	120 mm	
Height	120 mm	
Width	27 mm	
Product weight	1 kg	

Environment

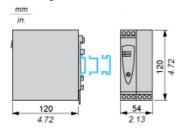
Product certifications	CCSAus	
	CSA 22-2 No 950-1	
	C-Tick	
	CULus 508	
	TUV 60950-1	
Environmental characteristic	Safety conforming to SELV	
	Safety conforming to EN/IEC 60950	
	EMC conforming to EN/IEC 61000-6-2	
	EMC conforming to EN 50082-2	
	EMC conforming to EN 50081-1	
IP degree of protection	IP20 conforming to EN/IEC 60529	
Ambient air temperature for storage	-2570 °C	
Relative humidity	095 % without condensation or dripping water	
Class of protection against electric shock	Class I conforming to VDE 0106-1	
Dielectric strength	500 V between outputs	
	500 V between output and ground	
	3000 V between input and output	
	3000 V between input and ground	

ABL8REM24050

Regulated Switch Mode Power Supply

Dimensions and Mounting

Mounting on 35 mm/1.37 in. or 75 mm/2.95 in. Rail

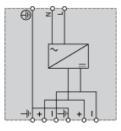




ABL8REM24050

Regulated Switch Mode Power Supply

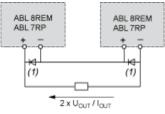
Internal Wiring Diagram



Regulated Switch Mode Power Supplies

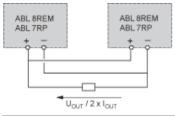
Series or Parallel Connection

Series Connection



(1) Two Shottky diodes Imin = power supply In and Vmin = 50 V

Parallel Connection



Family	Series	Parallel
ABL 8REM/7RP	2 products max.	2 products max.

Series or parallel connection is only recommended for products with identical references.

ABL8REM24050

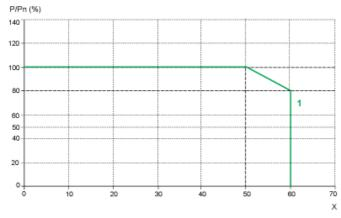
Regulated Switch Mode Power Supplies

Derating

The ambient temperature is a determining factor that limits the power an electronic power supply can deliver continuously. If the temperature around the electronic components is too high, their life will be significantly reduced.

The nominal ambient temperature for the Optimum range of Phaseo power supplies is 50 °C. Above this temperature, derating is necessary up to a maximum temperature of 60 °C.

The graph below shows the power as a percentage of the nominal power that the power supply can deliver continuously, depending on the ambient temperature.



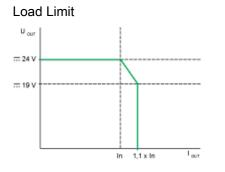
X Maximum operating temperature (°C)

(1) ABL 8REM, ABL 7RP mounted vertically

Derating should be considered in extreme operating conditions:

- Intensive operation (output current permanently close to the nominal current, combined with a high ambient temperature)
- Output voltage set above 24 Vdc (to compensate for line voltage drops, for example)
- · Parallel connection to increase the total power

Regulated Switch Mode Power Supply



Regulated Switch Mode Power Supply

Temporary Overloads

